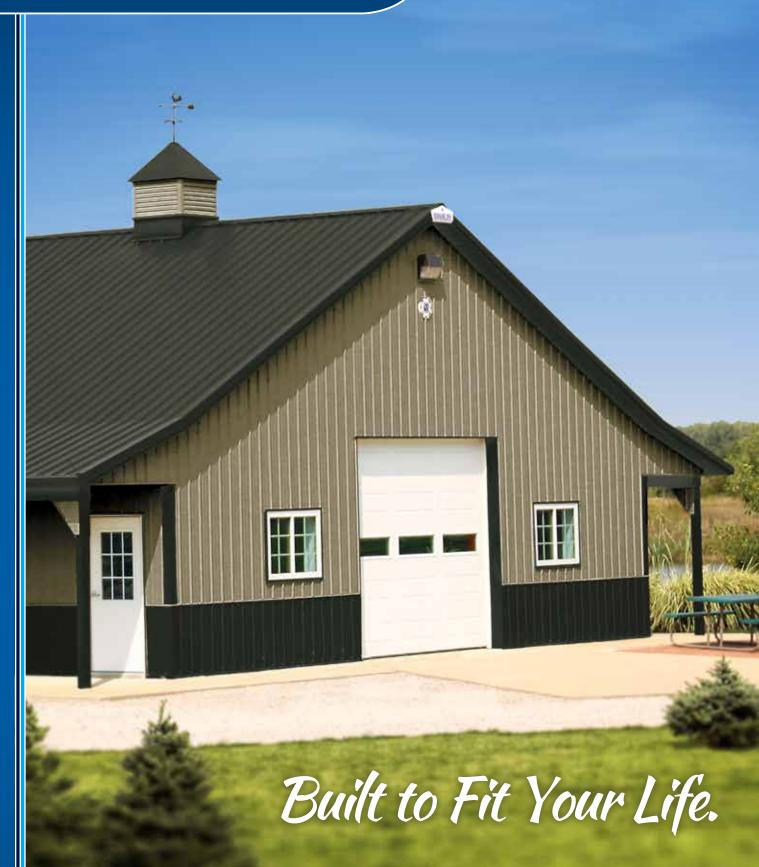
LIFESTYLES by BORKHOLDER





32' x 64' x 16'





Imagine having that perfect building you've always dreamed of! It is a great place to spend an afternoon indulged in your favorite hobby, gather with friends and family or secure your boat or RV.

For over 50 years the family at Borkholder Buildings has been making your dreams a reality. We provide you with what is needed to accomplish those dreams. From the start, we consider each detail while designing your structure and how it will be used. It's more than just a building...it's a *Lifestyle*.

LIFESTYLES

by BORKHOLDER



"I am a very, proud owner of a very, well-constructed Borkholder Building. After several months of visiting several competitiors, I chose Borkholder because of the quality and how it was designed for my needs. I highly recommend this building company for your needs."

- Russell Nixon Kennerdell, PA



36' x 40' x 14'



30' x 40' x 10'



Visual features such as specialty wainscoting can be added to enhance the overall appearance.







40' x 48' x 12'



24' x 23' x 8' / 40' x 80' x 16'



40' x 48' x 12'

The Ultimate in Performance

Our primary criterion, as we design your building, is *dependability*.

Using high quality materials and manufacturing our own components allows us to control the quality of your building. This results in the highest level of *performance* and *longevity*.

The Borkholder brand is recognized for its *durability* and is a leader in its class of preengineered buildings. We are nationally recognized and acclaimed for our in-house engineering which allows us to provide you with creative solutions to complex challenges as well as leading the industry in *energy efficiency*.





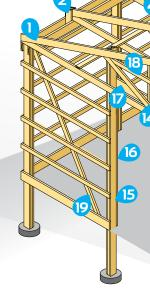
Designing for energy efficiency is very important when finishing the interior of your building.

64' x 72' x 12'

Building Schematic

Design Elements of a Borkholder Building

- 1. PREFABRICATED TRUSS
- 2. BUILDING STUB POST
- 3. TRUSS SUPPORTS
- 4. CONTINUOUS LATERAL BRACING
- 5. SIDEWALL COLUMNS
- 6. FASCIA BOARD
- 7. PURLINS
- 8. EXTERIOR GIRTS
- 9. DOOR COLUMN
- 10. DOOR HEADER
- 11. SKIRT BOARD
- 12. WIND BRACING
- 13. VERTICAL SWAY BRACE
- 14. DOOR STUB POST
- 15. ENDWALL COLUMNS

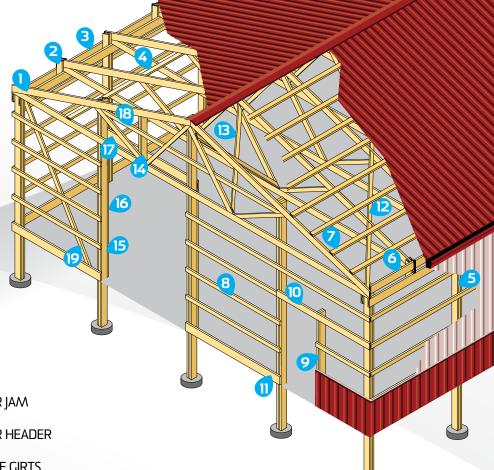


16. DOOR JAM

17. DOOR HEADER

18. GABLE GIRTS

19. CORNER BRACES



Unmatched Quality and Value



36' x 64' x 12'



Adding exterior features, such as cupules, increase the value and resale of your building.

LIFESTYLES

by BORKHOLDER

The Borkholder reputation has been built on consistent *performance*, integrated with strength and quality for over 50 years. Because of our expert staff and our Dealer Representatives we have the ability to serve you better. Listening to your needs and creating a streamline building process, a Borkholder Building is a sound investment you can *trust* in.

Because we work for you with integrity, quality, and efficiency, the end result of your building experience is unlike one from any other source. Your choice in a Borkholder Building is a strong statement that you have made the best building decision.



"We were very happy with our choice after considering all our options again. We had 2 previous Borkholder buildings 24 and 26 years ago and were very impressed with the quality and performance of those buildings. What impressed us even more was that with the recent building we purchased, Borkholder has not sacrificed the quality of materials."

Sheldon Graber
 Shipshewana, IN



32' x 64' x 14'



40' x 72' x 12'

Accessories and Options-Make It Your Own!

Choose from a wide selection of color combinations, roof styles, overhangs, sidings, facades, doors and windows that add distinction and beauty.



Standing Seam



Cupolas



Wainscoat



Special Foundation Options



Solar



High Efficiency Insulation



Siding/Stone Options



Porches



Interior Wall Finishes



Skylights



786 US 6 West, P.O. Box 32 Nappanee, Indiana 46550 574-773-3144 800-552-2778 in Indiana 800-552-2772 BRANCH LOCATION 407 E Mt. Vernon Metamora, IL 61548 309-367-2373



